RHINOSWAB

RHINOSWAB

JUNIOR by RHINOMED

AN EASIER, MORE COMFORTABLE WAY TO SWAB

FOR RESPIRATORY VIRUSES



- Patient comfort and ease of use
- Reduced anxiety for children and their parents
- Reliable, repeatable sample self-collection
- Use with Rapid Antigen and RT-PCR tests
- · Point of care and laboratory settings
- High-yield samples for test accuracy

SUPPORTS

- Compliance with regular testing
- Standardized, consistent sample collection
- Supervised or unsupervised testing
- Healthcare worker safety
- Testing efficiency and accuracy
- Increased willingness to test children regularly

FDA & TGA REGISTERED, CE MARK

RHINOMED

WORLD-LEADING TECHNOLOGY

RHINOMED: A WORLD LEADING DEVELOPER OF NASAL AIRWAY TECHNOLOGY

- Rhinomed is an Australian-based medical technology company that specialises in wearable nasal technology as a novel way to address problems with breathing, sleep and nasal congestion (e.g. due to sleep apnoea, allergy, colds and flu)
- Our existing FDA and TGA registered nasal products have been worn comfortably and safely since 2016, with 1.2 million users registering over 30 million positive user experiences¹
- We continue to invest in furthering our knowledge of the role played by the nose, upper airways and olfactory system in maintaining health and wellness, with our product pipeline now extending to sampling, diagnostics and nasal drug delivery



RHINOSWAB: A NEW ERA IN SWAB TECHNOLOGY¹



Standard nasal swab

Variable placement within nose including anterior nares, mid-turbinate and deep nasal; latter can cause pain, discomfort and sneezing

Non-anatomical shape and small surface area of 'bud' tip limits contact area with nasal mucosa and sample yield

> Variable sample collection method which relies on user skill or training for accuracy and comfort

Two insertions required to sample both nostrils and reliant on user skill for accuracy

Long, flexible shaft can lead to 'overshooting' and 'brain stab' discomfort as well as unreliable sample collection

Break-point enables tip to break off and fit into standard pathology vial

Pencil grip and head tilt required to handle and position tapered shaft RHINOSWAB

Sits comfortably within low-mid nasal turbinates for pain-free sampling

Anatomically designed 'loop' tip with large surface area maximizes contact with the nasal mucosa, optimizing sample yield

Standardized sample collection method which does not rely on user skill or training for accuracy and comfort

Two-pronged swab means both nostrils are simultaneously and identically sampled

Short arms ensure swab is always positioned at the low-mid turbinatesirrespective of nose size – for reliable sample collection

Break-point enables loops to break off and fit into standard pathology vial

Handle with 'thumb print' allows for easy, error-free positioning within nose by user for reliable and repeatable sampling method

SETTING NEW STANDARDS IN SAMPLE COLLECTION

COMFORTABLE & PAIN FREE

Rhinoswab is comfortable to use addressing the problems with current swabs that can be highly invasive, uncomfortable and irritating.



05

INCREASED TESTING EFFICIENCY

Rhinoswab's easy self-collection, requiring minimal or no supervision, offers greater efficiency in testing at workplaces, clinical settings and anywhere that we need to test frequently and in large numbers.



SAFER FOR HEALTH CARE WORKERS

Easy self-collection with Rhinoswab reduces the risk to healthcare workers and the cost of PPE required to protect them.

STANDARDIZED SELF

Rhinoswab offers a standardized approach to sample collection which may reduce sampling and testing error.

03

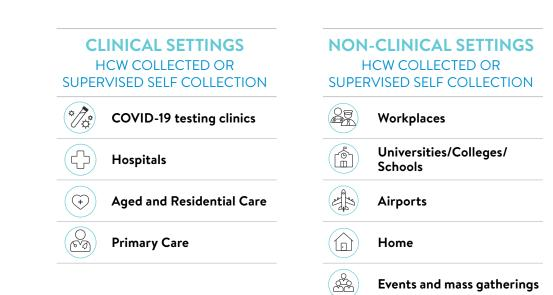
DUAL NOSTRIL APPLICATION FOR HIGH YIELD

Rhinoswab with its dual swab heads has been shown to capture 1.4 times larger sample than a traditional swab, offering the potential for a more effective diagnostic sample.

WORKS WITH BOTH RT-PCR

Rhinoswab can be used with both RT-PCR and rapid antigen tests in labs and point of care settings.

RELIABLE, REPEATABLE SAMPLE COLLECTION IN CLINICAL AND NON-CLINICAL SETTINGS



EXPERT OPINION: RHINOSWAB HAS THE POTENTIAL TO INCREASE TESTING EFFICIENCY

⁶⁶ If a testing facility is set up with multiple collection tables next to each other, with instructions for use on each table, I would estimate that a single healthcare worker can supervise up to 10 people at the same time. This could increase the testing efficiency dramatically.⁹⁹

Dr Tim Stobernack, Post-Doctoral Researcher Radboud University Medical Centre

RHINOSWAB'S VIRAL LOAD TRANSFER IS COMPARABLE TO SOC

An independent laboratory, Gnomix (Adelaide, Australia), was engaged to compare the elution efficiency of the Rhinoswab[™] compared to the standard of care nasal swab (Copan ESwab[™])¹.

The study found that the CT scores for the two swabs were comparable at 20 μ L loading for both high and low virus burdens.

	RHINOSWAB	COPAN ESWAB™
High Virus Burden 20 μL (1ml Elution) Average Ct	25.45 (± 0.24)	25.75 (± 0.43)
Low Virus Burden 20 μL (1ml Elution) Average Ct	29.15 (± 0.24)	30.39 (± 1.03)

The study also evaluated the sample yield or average sample recovery for the Rhinoswab compared to the standard of care nasal swab (Copan ESwab™).

	RHINOSWAB	COPAN ESWAB™
High Virus Burden 20 μL (1ml Elution) Average Ct	16.34 µL (82%)	14.50 µL (73%)
Low Virus Burden 20 μ L(1ml Elution) Average Ct	21.80 µL (~100%)	17.33 µL (87%)

These results suggest a superior elution efficiency for the Rhinoswab when comparing identical initial loadings of both the high and low virus burden sample.

SARS-COV-2 DETECTED WITH 100% ACCURACY WHEN RT-PCR TEST APPLIED TO INFECTED RHINOSWAB SAMPLES¹

A SARS-CoV-2 spiked study was conducted at the Victorian Infectious Diseases Reference Laboratory (VIDRL) at the Peter Doherty Institute for Infection and Immunity.

The study evaluated the efficacy of Rhinoswab in transferring a viral load for testing compared to a commercially available standard flocked swab (Copan ESwab[™]) using reverse transcription-polymerase chain reaction (RT-PCR).

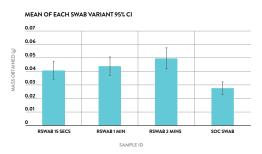
Both Rhinoswab and the Copan ESwab[™] reported 100% accurate diagnosis of SARS-CoV-2.

SUPERIOR SAMPLE CAPTURE¹

A comparative experiment was undertaken to measure the absorption profile of Rhinoswab when worn in the nose for different time periods (15 seconds, 1 minute and 2 minutes) versus the Copan ESwab[™], used as per standard collection protocol of 15 seconds in each nostril.

Fifty study participants, all healthy volunteers of different ages and ethnic backgrounds, self-collected a total of 311 samples at different times during the day using a randomized swab protocol.

When compared to the Copan ESwab[™] it was found that Rhinoswab collected a statistically significant (95% Cl) greater average sample mass at every sample collection protocol (15 seconds, 1 minute, and 2 minutes)¹.



DESIGNED FOR ANTIGEN & PCR TESTS

REPEATABLE, RELIABLE SAMPLE SELF COLLECTION TO OPTIMIZE ANTIGEN TEST ACCURACY



Rhinoswab's standardized sample collection process is pain free and easy to follow.

Rhinoswab's advanced sample capture coupled with its superior elution, optimizes the reliability and accuracy of the test result.

COMPATIBLE WITH LABORATORY WORKFLOWS & EQUIPMENT





Rhinoswab is compatible with most existing pathology workflows and standard transport media and collection tubes.

In some cases, automated liquid handling equipment require a change of script.

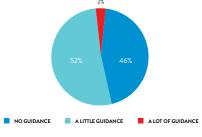
SUPERIOR COMFORT AND EASE OF USE DRIVES PREFERENCE FOR RHINOSWAB

A user experience study was conducted in 2021 by the Canisius Wilhelmina Hospital (CWZ) and the Radboud University Medical Center (Radboudumc) in the Netherlands, with the support of the Municipal Health Authority (GGD Gelderland Zuid) at their COVID-19 mass testing sites.

People were invited to take part in the study after a nasopharyngeal swab sample had been taken by a healthcare worker for covid testing. In total, 556 people agreed to self-test with Rhinoswab and of these 302 participants completed an online survey comparing and providing feedback on their experience with Rhinoswab and the SOC sampling method.

A summary of the study results are shown below.



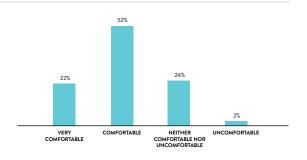


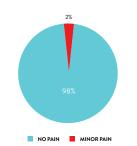
SELF-COLLECTION WITH RHINOSWAB

74% of participants found Rhinoswab to be comfortable or very comfortable and only 2% rated it as uncomfortable.

SELF-COLLECTION WITH RHINOSWAB REQUIRES LITTLE OR NO GUIDANCE FROM HCWs

98% of participants required little or no guidance when from a healthcare worker when using Rhinoswab.





SELF COLLECTION WIH RHINOSWAB IS PAIN FREE

98% of participants reported they experienced NO DISCOMFORT or PAIN when using Rhinoswab.

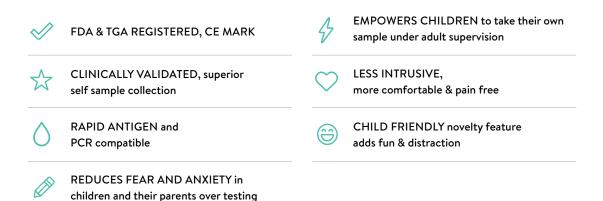
RHINOSWAB JUNIOR

THE HAPPY WAY TO SWAB CHILDREN

Rhinoswab Junior has been designed to deliver the comfort, reliability and performance of Rhinoswab enhanced by novel features that reduce the fear, anxiety and trauma associated with the use of traditional nasal swabs for children 4-14 years of age.



DESIGNED FOR CHILDREN



PRODUCT RANGE

Rhinoswab Junior is available in two sizes: small and regular. The Small size is generally suitable for children 4-8 years old and the Regular size for children 8-14 years.

There are four fun designs to choose from

- Smiley Face Emoji
- Muscle Man Mustache
- Ruby Red Lips
- Cuddly Koala

rhinomed.global/rhinoswab-junior



RHINOSWAB

SUPPLY & SPECIFICATIONS

- Rhinoswab and Rhinoswab Junior are available in shipper cartons with 2 bags each containing 500 swabs (Total 1000 swabs)
- Further resources such as technical specifications to support the procurement process are available at **rhinomed.global/rhinoswab**
- Pricing available on request

TO REQUEST SAMPLES OR A PRODUCT DEMONSTRATION, OR TO MAKE AN ORDER, EMAIL: swab@rhinomed.global

WATCH RHINOSWAB JUNIOR IN ACTION

CLICK TO PLAY VIDEO



WATCH RHINOSWAB IN ACTION

CLICK TO PLAY VIDEO



REV D: 12 May 2022

Rhinomed Limited

Level 1, 132 Gwynne St, Cremorne, VIC, 3121, Australia **Ph:** +61 (0) 3 8416 0900 **US Office Ph:** +1 (866) 316-0671 800 **W:** rhinomed.global/rhinoswab **E:** swab@rhinomed.global



RHINOSWAB

JUNIOR ^{by} RHINOMED

RHINOMED